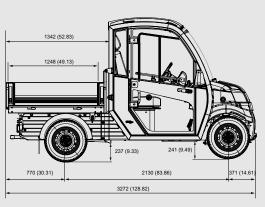
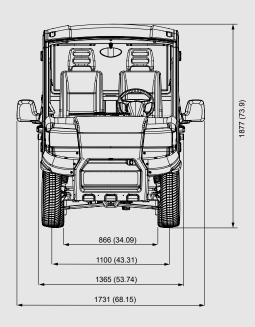
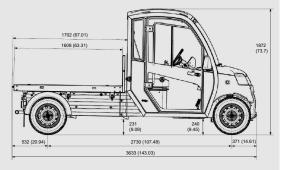
Club Car



SHORT WHEEL BASE





LONG WHEEL BASE



URBAN L7e

| | LONG WHEEL BASE | SHORT WHEEL BASE | | | | |
|--|--------------------------------------|---|--|--|--|--|
| MOTOR | 48V High efficient 3-phase AC engine | | | | | |
| NOMINAL POWER | 12 kW (16,1 hp) | | | | | |
| PEAK POWER | 18,2kW (24,4 hp) | | | | | |
| MAX TORQUE | 70 Nm | | | | | |
| MOTOR CONTROLLER | Curtis 450 A | | | | | |
| CHASSIS | Hot dip galvanized steel frame | | | | | |
| BRAKES | Discs front, drums rear | | | | | |
| SUSPENSIONS | Independent coil over | | | | | |
| TIRES | 165/70 R13 | | | | | |
| TOW LOAD CAPACITY | 250 kg | | | | | |
| PERFORMANCE | | | | | | |
| TOP SPEED | 40 km/h (25 mph) | | | | | |
| OPERATING GRADE | < 20 % | | | | | |
| MASS | | | | | | |
| MAX. GROSS PAYLOAD | 1 000 kg (2 205 lbs) | 500 kg (1 102 lbs) | | | | |
| MASS IN RUNNING ORDER* | 550 kg (1 213 lbs) | 536 kg (1 182 lbs) | | | | |
| TECHNICALLY PERMISSIBLE MAX. MASS | 1 850 kg (4 079 lbs) | 1 350 kg (2 976 lbs) | | | | |
| DIMENSIONS | | | | | | |
| LENGTH | 3 633 mm (143 in) | 3 272 mm (129 in) | | | | |
| LENGTH WITH ADDITIONAL CHASSIS EXTENSION | N/A | 3 635 mm (143 in) | | | | |
| WIDTH (W/ W.O. MIRRORS) | 1 731 mm (68 in) / 1 365 mm (54 in) | 1 731 mm (68 in) / 1 365 mm (54 in) | | | | |
| HEIGHT | 1 877 mm (74 in) | 1 877 mm (74 in) | | | | |
| WHEELBASE | 2 730 mm (107 in) | 2 130 mm (84 in) | | | | |
| OUTER TURNING RADIUS | 4 250 mm (167 in) | 3 400 mm (134 in) | | | | |
| BED OPTIONS | | | | | | |
| PICKUP BED | 1,6 m fixed + tipping | 1,25 m fixed + tipping and 1,6 m fixed | | | | |
| VAN BOX | 2,1 m³ | 2,1 m ³ 1,6 and 2,1 m ³ | | | | |
| STANDARD FEATURES | | | | | | |

Digital instrument cluster, speed switch, rear lights, rear fog light, secure storage locker, dash storage compartment, automatic parking brake, safety cab, 3 pt seat belts, rear bumper, horn, all season road tyres, bench seat, heated windscreen, wash/wipe pack, mirror pack

OPTIONAL FEATURES

Lockable cab door, adjustable twin seats, deluxe cab pack, right hand drive, tow ball, cab heater, stereo + USB plug, refrigerator, reverse camera, roof beacon

| BATTERY | SHOR | LONG WHEEL BASE ONLY | | | |
|--------------|------------------------|-------------------------|----------------------|----------------------|-----------------------|
| CAPACITY | T145 FLA (11,5 kWh) | 6 kWh | 10,2 kWh | 13,6 kWh | 21,4 kWh |
| VOLTAGE | 48 V | 51,2 V | 51,2 V | 51,2 V | 51,2 V |
| WEIGHT | 264 kg (582 lbs) | 62 kg (137 lbs) | 137 kg (302 lbs) | 150 kg (331 lbs) | 218 kg (481 lbs) |
| CHARGE TIME | 8 hrs | 6 hrs | 6-8 hrs | 8-10 hrs | 10+ hrs |
| RANGE (WLTP) | 80 km (50 miles) | 55 km (34 miles) | 110 km (68 miles) | 145 km (90 miles) | 205 km (127 miles) |

*battery weight not included

© 2023 by Club Car Inc. 2nd Edition. All rights reserved. Club Car reserves the right to modify all specifications without further notice.

clubcarurban.com